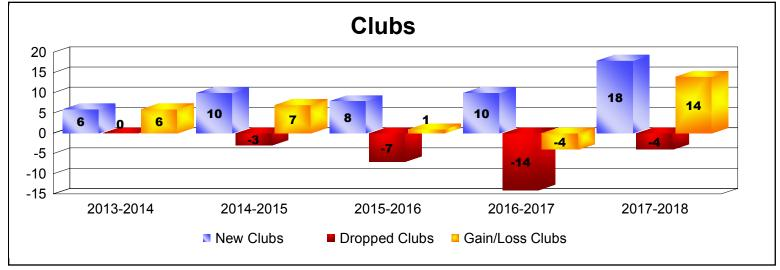
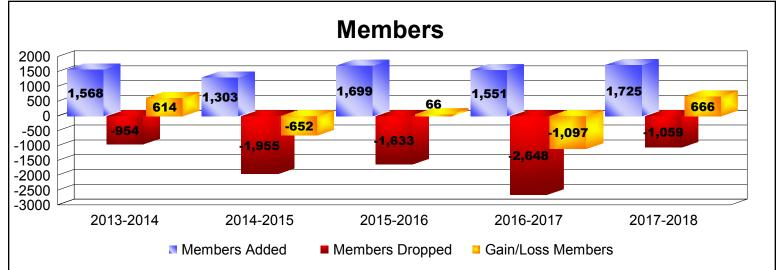
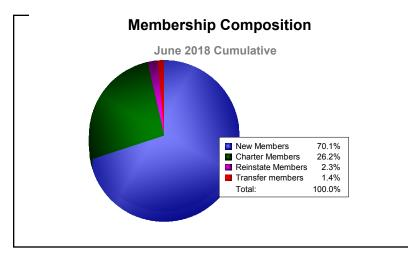
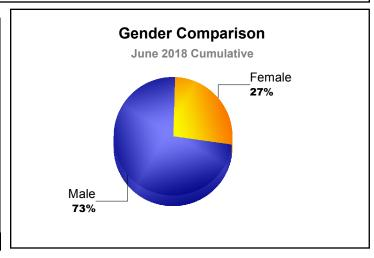
District 324A1 As of June 2018 Cumulative

Year	New Clubs	Dropped Clubs	Gain/ Loss Clubs	New Members	Charter Members	Reinstate Members	Transfer Members	Total Member Added	Total Members Dropped	Gain/ Loss Members
2013-2014	6	0	6	1362	165	18	23	1568	-954	614
2014-2015	10	-3	7	937	290	52	24	1303	-1955	-652
2015-2016	8	-7	1	1329	298	55	17	1699	-1633	66
2016-2017	10	-14	-4	1241	251	31	28	1551	-2648	-1097
2017-2018	18	-4	14	1209	452	40	24	1725	-1059	666
Average	10	-6	5	1216	291	39	23	1569	-1650	-81









MBR0065 Page 1 of 1 8/27/2018 9:23:32AM